

Turnstile

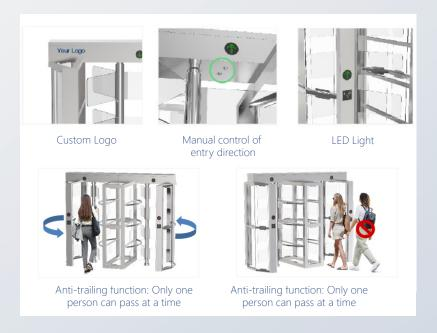
ID GATE 2200 DUAL



PRODUCT DESCRIPTION

Our ID GATE 2200 Dual is a turnstile that can be used in various application areas such as parking garages, airports, public transportation, as well as industrial and manufacturing facilities.

The ID GATE 2200 Dual is also employed in stadiums to control access to the Stadium, 24/7 Gyms, Indoorparks and VIP areas. Overall, the ID GATE 2200 Dual is a reliable solution for access control that contributes to enhancing the security and comfort of visitors.

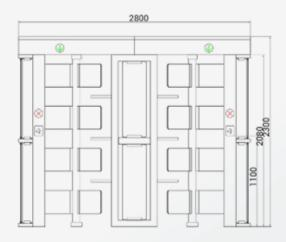


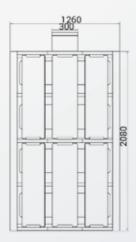
HIGHLIGHTS

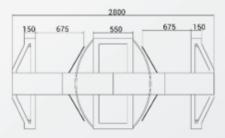
- · High operational reliability
- · One-sided or two-sided operation
- Automatic reset function (The turnstile is automatically locked within 5 seconds if the passenger delays entry)
- Automatic anti-panic function that guarantees free passage in emergency situations (e.g., power outage or fire alarm)
- · Indoor and outdoor use
- · LED status display
- Remote Control (Wired / Wireless)
- · 3 year warranty



DIMENSIONS







TECHNICAL DATA

SPECIFICATIONS	
Dimension	2800 x 1260 x 2300mm (L x W x H)
Passage width	675mm/passage
Direction	Single directional / Bi-directional
Material	304 full Stainless Steel Acrylic Glass for Rotors Tempered Glass at Side
Power supply	AC220V/110V, 50/60Hz
Power consumption	40W
Operating voltage	24V DC
Throughput frequency	30 people per minute
Emergency mechanism	Arms will open automatically
Control interface	Relay signal
Protection Class	IP44
Net weight	350kg/piece
Operating temperature	- 15 °C up to 60 °C
Scope of Delivery	 Stainless steel Turnstile Acrylic Arms Anchor Bolts (M12) + nuts Wired remote control (for testing only) Cleaning kit